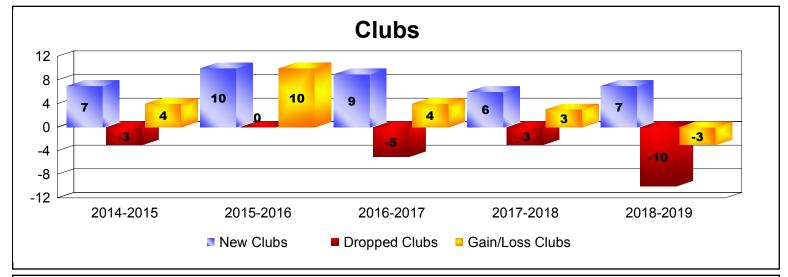
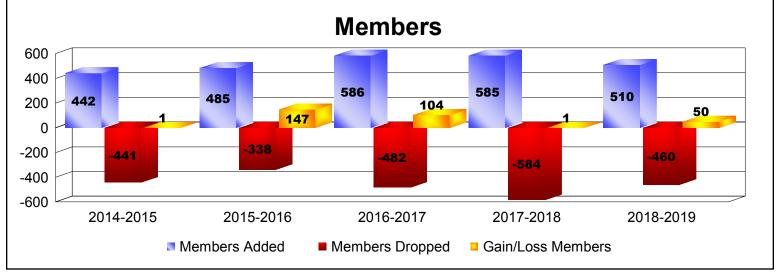
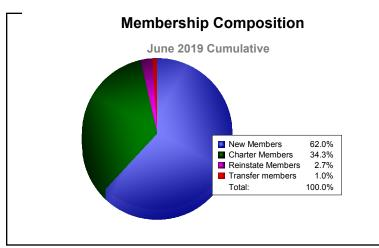
District 404 B2

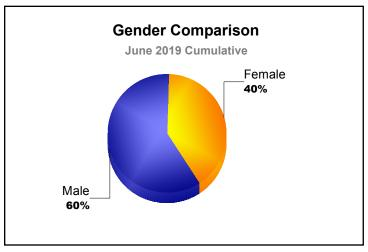
As of June 2019 Cumulative

Year	New Clubs	Dropped Clubs	Gain/ Loss Clubs	New Members	Charter Members	Reinstate Members	Transfer Members	Total Member Added	Total Members Dropped	Gain/ Loss Members
2014-2015	7	-3	4	246	165	29	2	442	-441	1
2015-2016	10	0	10	246	219	18	2	485	-338	147
2016-2017	9	-5	4	367	195	16	8	586	-482	104
2017-2018	6	-3	3	390	155	36	4	585	-584	1
2018-2019	7	-10	-3	316	175	14	5	510	-460	50
Average	8	-4	4	313	182	23	4	522	-461	61









MBR0065 Page 1 of 1 10/3/2019 3:10:10PM